

# Alabama State Department of Education Educator Certification Section

# Registering for a Criminal History Background Check with Fieldprint

# **Applicants will need:**

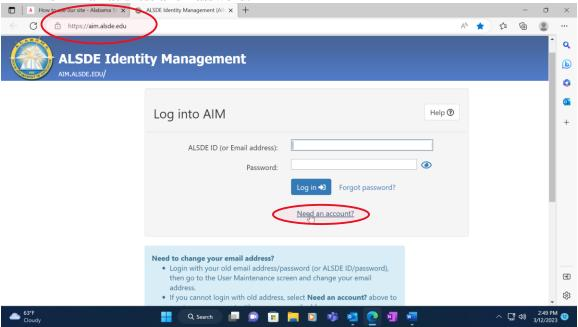
- A computer, tablet, or smartphone with internet access
- A valid email account
- Established AIM account
- ALSDE ID#
- Fee of \$46.20 paid by debit card, credit card, or PayPal account (prepaid debit card or credit cards are acceptable)
- Ability to provide commonly known personal information (SSN, DOB, DL#, Height, Weight, etc.)

# Be sure your applicants follow the required sequence below. If they do not, they will not be able to complete the process successfully.

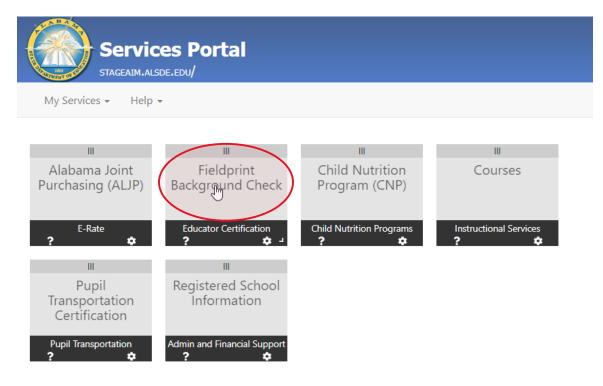
- Step 1: Create an AIM Account
- Step 2: Complete Background Check Registration in AIM
- Step 3: Create Fieldprint Account
- Step 4: Complete authorization forms, schedule appointment, and fee payment
- Step 5: Report for fingerprint appointment

1. If you haven't created your ALSDE Identity Management (AIM) account yet, visit the website at <a href="https://aim.alsde.edu">https://aim.alsde.edu</a> and select "Need an account?." Follow the prompts to complete your AIM account.

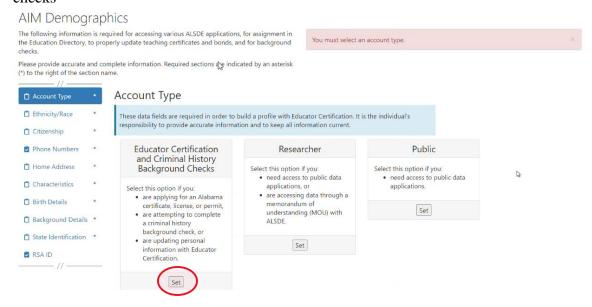
Note: Existing AIM users should simply log into AIM by entering their ALSDE ID# or Email address and Password.



2. After AIM account is created, log in to AIM and select the 'Fieldprint Background Check' tile as shown below.



# 2.1 Press 'Set' button under Educator certification and Criminal history Background checks

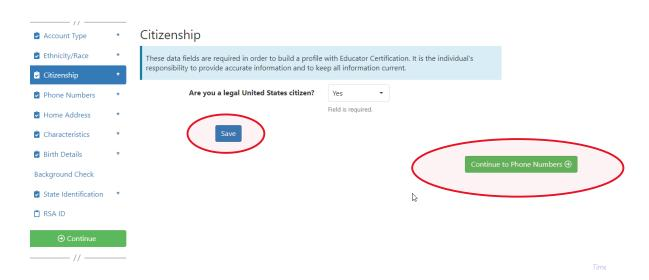


**Note:** It is the applicant's responsibility to provide accurate information. Failing to do so may result in a significant delays of the background check review. The user will need to keep up with the ALSDE ID# assigned in AIM. That number will be referenced when attempting to schedule an appointment with Fieldprint.

# 2.2 Enter Race and Ethnicity details and select 'Save' and then 'Continue to Citizenship.'



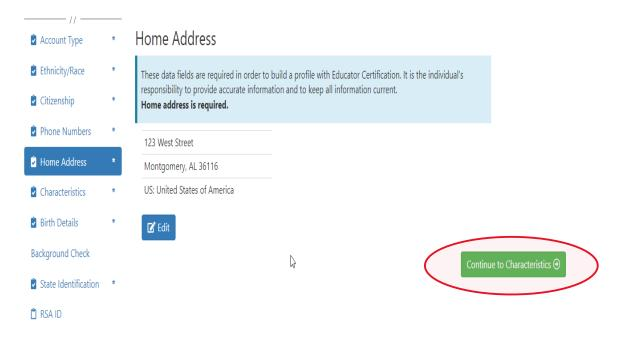
2.3 Enter Citizenship details and select 'Save' and then 'Continue to Phone Numbers."



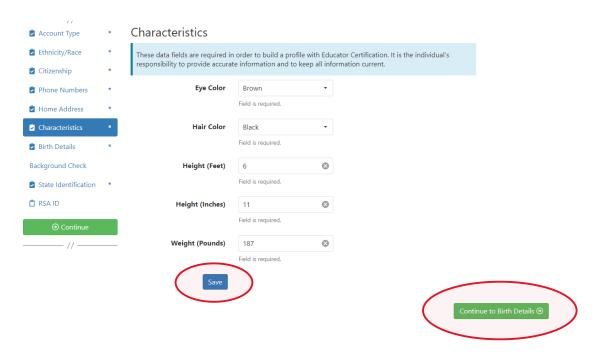
2.4 Enter Phone Number details and select 'Continue to Home Address.' **Note:** At least one phone number is required for registration.



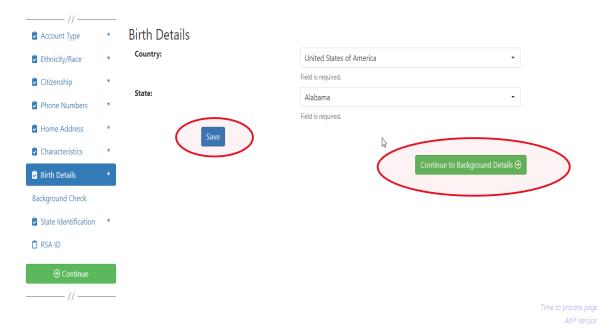
2.5 Enter/Edit Home Address details and select 'Continue to Characteristics.'



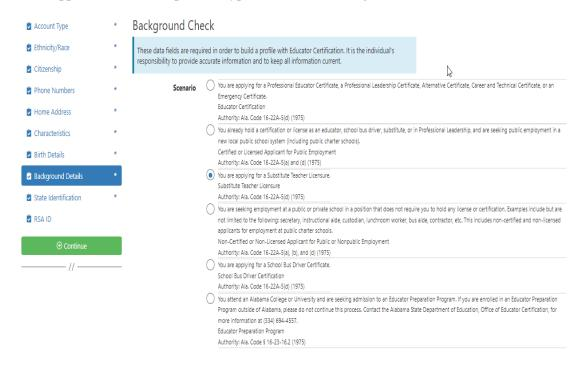
2.6 Enter Characteristics and select 'Save' and then 'Continue to Birth Details'



# 2.7 Enter Birth Details and select 'Save' and then 'Continue to Background Details.'

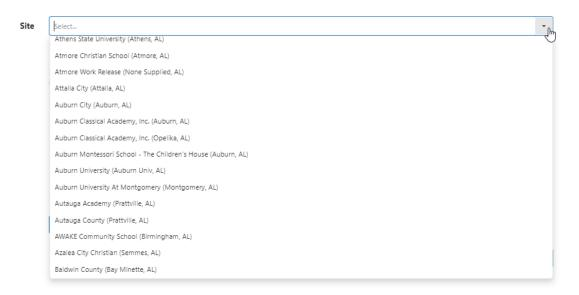


# 2.8.a Applicant selects the position type he or she is seeking.



2.8.b Applicant selects School System/IHE/Nonpublic school with which they are affiliated.

Note: Type the name of the LEA/Institution/Nonpublic school or engage the drop down arrow to see an alphabetical listing.



2.8.c Applicant answers questions regarding convictions and then selects 'Save' and 'Continue to State Identification.' **Note:** If the applicants selects 'Yes' a pop-up message will be displayed informing the applicant to send additional information to the ALSDE. A 'Yes' response **does not** prevent the applicant from completing registration.

Have you ever been convicted of or entered a plea of no contest to a felony or misdemeanor other than a minor traffic violation?



Before your suitability status can be determined, the Certification Office will need additional information. Please mail **OR** email the following information to the ALSDE Certification Office. Be sure to include you ALSDE ID# along with any information you send.

- 1. A copy of the case action summaries showing the judgements, convictions, and sentencing or other outcome of your cases.
- A notarized personal explanation regarding the circumstances surrounding your cases. You should include the dates involved, the places of conviction, final outcome, and any other factors that should be considered.

ALSDE Certification Office Mail address:

PO Box 302101

Montgomery, AL 36130-2101

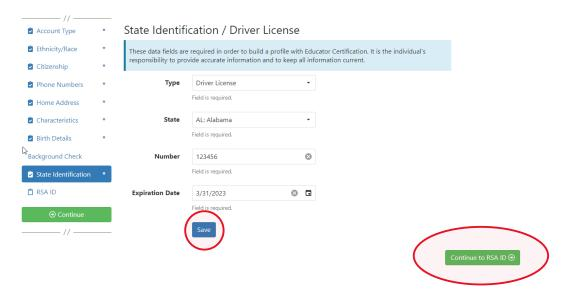
BGR@alsde.edu

Field is required.

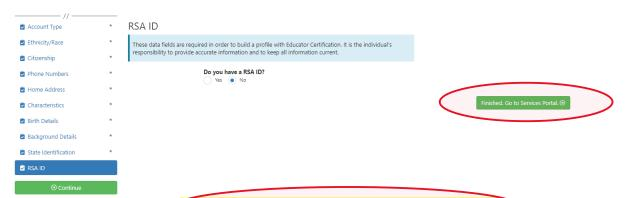


Continue to State Identification ⊕

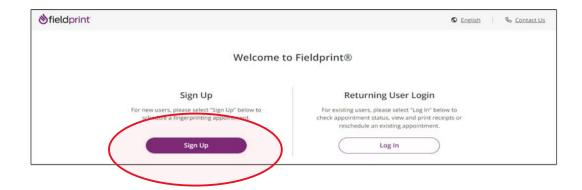
2.9 Enter State Identification details and select 'Save' and 'Continue to RSA ID.'



2.10 Enter RSA ID details and select continue. Note: RSA ID number is optional. If you do not have, or do not know your RSA ID number simply select 'No' and 'Continue' to complete your AIM registration. Note: The user will be immediately transferred to the Fieldprint Welcome screen.



3. Select 'Sign Up' to begin. Note: The applicant has been transitioned to Fieldprint.



# 3.1 User will review Fieldprint Authorization form and select 'I Agree.'

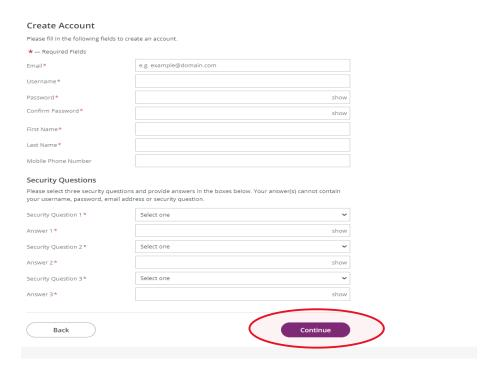
3. Withdrawal of Consent to Electronic Signatures & Electronic Disclosures You may withdraw your consent to use electronic signatures or to receive electronic disclosures at any time by contacting us via email at <u>customerservice@fieldprint.com</u>. Any withdrawal of your consent to receive electronic disclosures or to use electronic signatures will be effective only after we have a reasonable period of time to process your withdrawal. However, withdrawing your consent to this Consent Agreement will terminate your ability to provide electronic signatures and to receive disclosures and other documents electronically. Continuing to provide electronic signatures after withdrawing consent is reaffirmation of your consent to the use of electronic signatures under the E-SIGN Act. 4. You Must Keep Your Contact Information Current In order for us to be able to provide you with important notices and other information from time to time, you must ensure that the contact information in your online profile is current. This includes, but is not limited to, name, address, phone numbers, and email or other electronic addresses. In order to update your Information, contact us via email at <a href="mailto:customerservice@fieldprint.com">customerservice@fieldprint.com</a>. 5. Hardware and Software You Will Need To use our online processes, you will need Internet Browser software that supports at least 128-bit encryption, a current version of a program that accurately reads and displays PDF files (such as Adobe Acrobat Reader), a printer if you wish to print out and retain records, disclosures, etc. on paper, and a current and valid email address. You are responsible for the installation, maintenance, and operation of the computer and browser software that you use for these online services. By clicking on the "I Agree" button below, you acknowledge that you are able to access information in the electronic form that will be used to provide the information that is the subject of this Consent Agreement Please Indicate your consent to the use of electronic signatures and your consent to receiving disclosures and notices electronically by clicking on the "I Agree" button below. By providing your consent, you are also confirming that you have the hardware and software described above, that you are able to provide electronic signatures, and that you have an active email account. You are also confirming that you are authorized to provide this consent. By clicking on the I Agree button I agree to the use of electronic signatures and to receiving documents and disclosures electronically. If you DO NOT AGREE to the use of electronic signatures and to receiving documents and disclosures electronically, then please contact Fieldprint Customer Service at the following email address to assist you with a non-electronic option: <a href="mailto:customerservice@fleidprint.com">customerservice@fleidprint.com</a> or call 888-472-8918. You can download the "Consent Agreement" as a PDF file. Consent Agreement.pdf (120 K) 

Download

3.2 User enters information to create including Username, Password, and Security Questions and selects 'Continue.' **Note:** Please record your password and security questions and answers securely. Answers to security questions cannot be duplicated.

FBI Privacy Act Statement

Fieldprint Privacy Policy

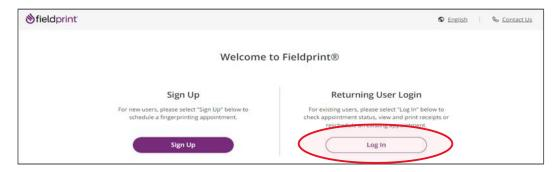


3.3 Following the completion of screen 3.2 the user will be taken to the 'Verify Account' screen. Note: An 8-digit code will be sent to the email account entered on the previous screen. Enter the 8-digit code and select 'Complete Registration.'

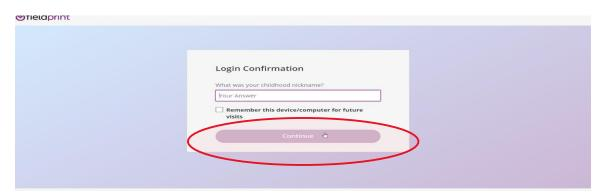
# An email has been sent to your provided email address. The subject of the email will be "Fieldprint Scheduling Account Verification" and will arrive from email sender auth@fieldprint.com. Please follow the directions in the email to continue creating your account. You may need to check your Junk or Spam folder. ① Please do not close your browser. If your browsing session closes, please log back in using your username and password and enter the 8-digit Verification Code emailed to you at the email address provided during account creation. This Verification Code will expire after 30 minutes. \*— Required Fields Verification Code\* Your 8-digit code Didn't receive an email? Click here to resend email.

3.4 User is returned to the Login screen. Select 'Log In' to continue with registration.

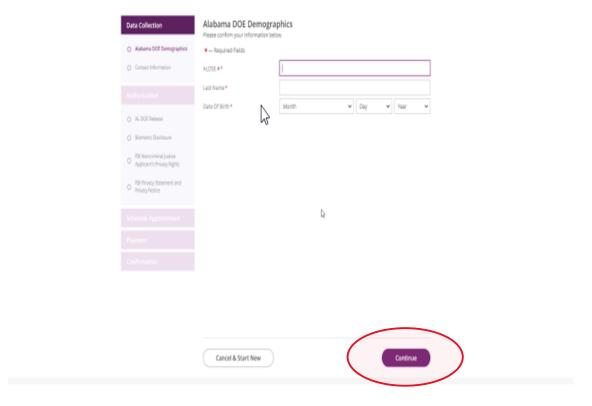
**Complete Registration** 



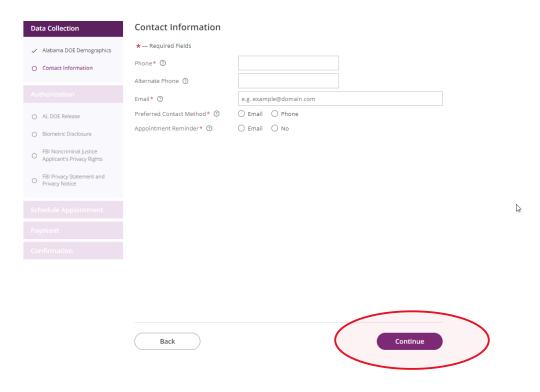
3.5 Provide answer to security question and select 'Continue.' **Note:** This Question and Answer was created during account creation with Fieldprint.



# 3.6 Enter ALSDE ID#, Last Name, and DOB and select 'Continue'

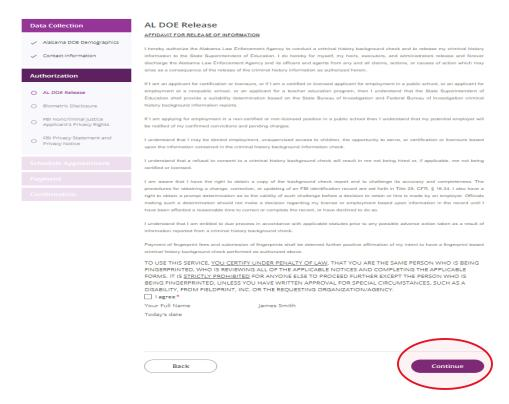


# 3.7 Enter contact information and select 'Continue.'

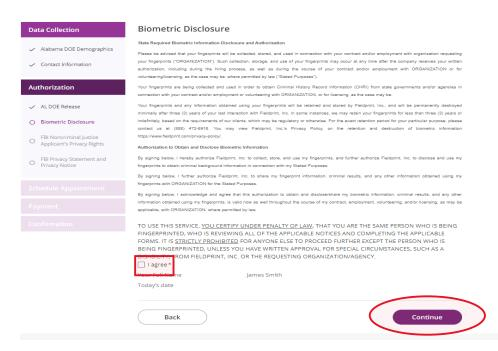


Page 10 of 18

# 3.8 Review AL DOE Release form and select 'I agree' then 'Continue.'



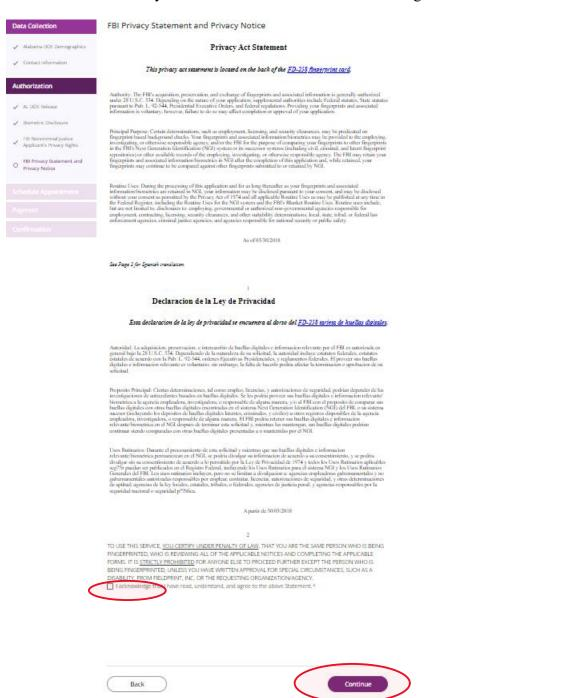
# 3.9 Review Fieldprint Biometric Disclosure form and select 'I agree' then 'Continue.'



# 3.10 Review the FBI Noncriminal Justice Applicant Privacy Rights Statement and select 'I acknowledge...' then 'Continue.'

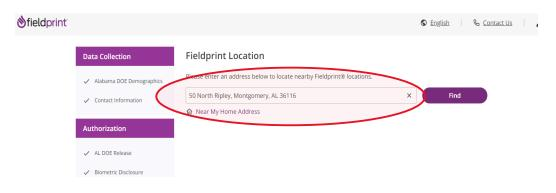


# 3.11 Review the Privacy Act Statement and select 'I acknowledge...' then 'Continue.'



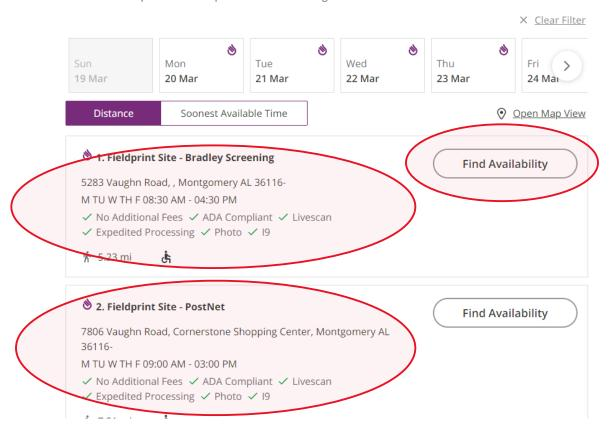
# **Schedule Appointment and Payment**

4.1 Enter full address, city, state or zip code and select 'Find' to determine find the Fieldprint locations nearest you and select an appointment date. Next select an 'Find Availability' to schedule an appointment time. **Note:** The business name, address, and other information will be displayed.



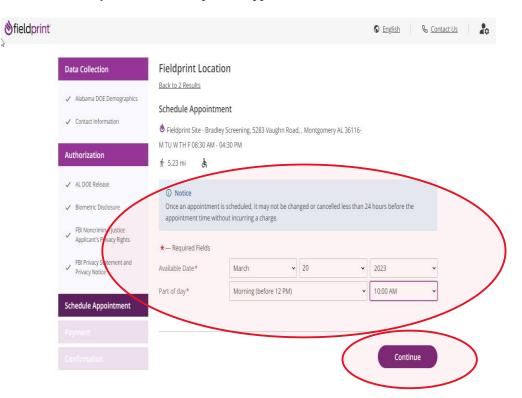
# 2 Results for 50 North Ripley, Montgomery, AL 36116

Please use the options below to proceed with scheduling.

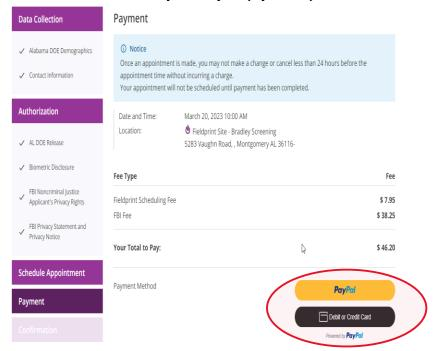


Page 14 of 18

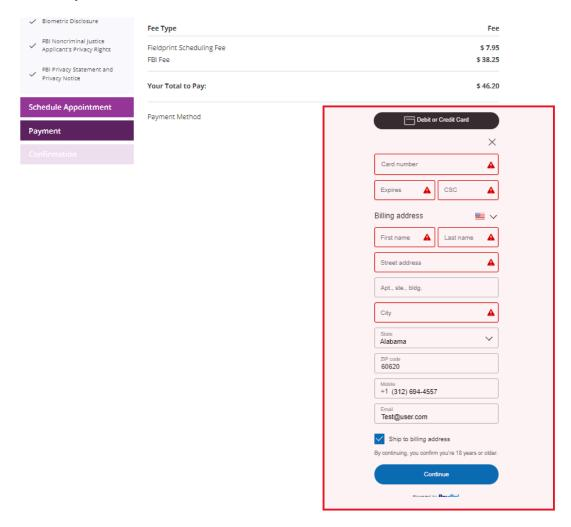
4.2 Select 'Part of day' and time of requested appointment.



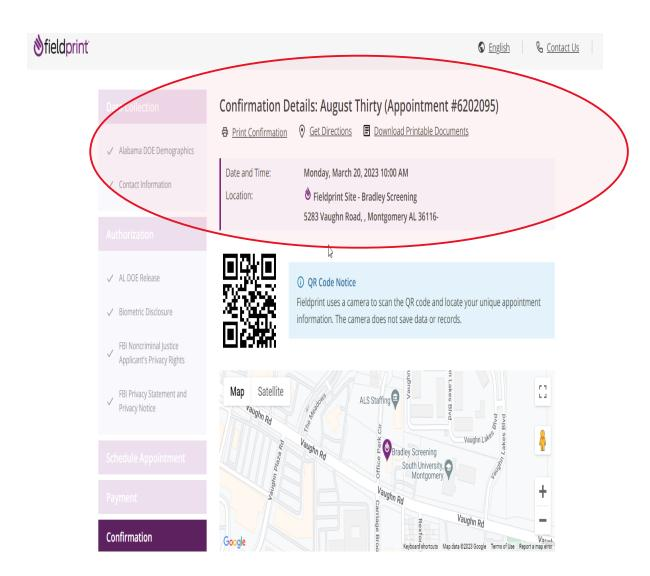
4.3 Select 'Debit or Credit Card' or 'PayPal' as your payment option.



# 4.4 Insert Payment Account Information



4.5 Review appointment details and log out. Note: Email confirmation of the appointment will be sent. The email will include a list of approved forms of identification that must be presented during your fingerprint appointment. Be sure to review procedures for canceling an appointment, if needed.



### **Payment**

Payment Date	Transaction ID	Amount	Fee Туре
March 19, 2023 9:02 AM	9U391469RF928533G	\$ 46.20	Fieldprint Scheduling Fee - \$ 7.95
			FBI Fee # 20.25

### What to Bring to Your Appointment?

### Notice

Original Documents are required. Photocopies will not be accepted.

- Please provide your appointment number to the technician at the time of your appointment. You may print
  this appointment confirmation page or bring with you via phone or email.
- For purposes of confirming your identity for your appointment, you must present one form of a current, valid, unexpired government-issued photo ID.

If you do not bring two valid, unexpired, acceptable forms of ID, your appointment cannot be completed. The name provided for the appointment must match both forms of identification and the date of birth must be on the primary form of ID, and must match exactly.

## Identification required to complete your appointment

### Primary ID for Fingerprinting

- State-Issued driver's license
- State-issued non-driver identity
- U.S. Passport / Passport Card
- Military Identification Card
- DOD Common Access Card
- Work Visa w/ photo

### Secondary ID for Fingerprinting

- State-Issued driver's license
- State-Issued non-driver identity
- U.S. Passport / Passport Card
- Military identification Card
- Bank Statement/Paycheck Stub Utility Bill / Insurance Card
- Credit Card/Debit Card
- Marriage Certificate
- Birth Certificate

- Global Entry Card
- Native American Tribal ID Card
- Permanent Resident Card (I-551)
- I-766 Employment Authorization Card
- Foreign Passport
- Foreign Driver's License
- US Dept of Veteran Affairs Card
- Draft Record
- Transportation Worker ID Credential (TWIC Card)

FBI Fee - \$ 38.25

- Certificate of Citizenship
- Certificate of Naturalization
- Native American Tribal ID Card
- Permanent Resident Card (I-551)
- DOD Common Access Card
- Work Visa w/ photo

# Reschedule or Cancel Minnie Brown Appointment (#6202099) Please note that once an appointment is made, you may not make a change or cancel less than 24 hours before the appointment time without incurring a charge. If you need to reschedule your appointment or $\frac{1}{2}$ cancel, please click the corresponded button below or call 877-614-4364. If you decide to reschedule your appointment in the future, please return to alabamaacceptance.fieldprint.com, log in as an existing user, and click on the Reschedule button to make a new appointment. Reschedule Back to Home Log Out